VILLAGE STUDY PRESENTATION

STATE

ANDHRA PRADESH

DISTRICT

NALGONDA

MANDAL

MOTHUKUR

VILLAGE

MUSHIPATLA

GROUP MEMBERS

ANKUR GOYAL

ERIC C LALLAWMPUIA

TERAKCHI K MARAK

VANDANA GAUTAM

Demographic indicators

NUMBER OF • LITERACY RATE: HOUSEHOLDS: 340 52%

- SC: 265
- OBC+OTHERS:

729

- MALE: 492
- FEMALE:502



Social mapping



Transect walk



Seasonality Analysis



Methodology

Venn Diagram in action

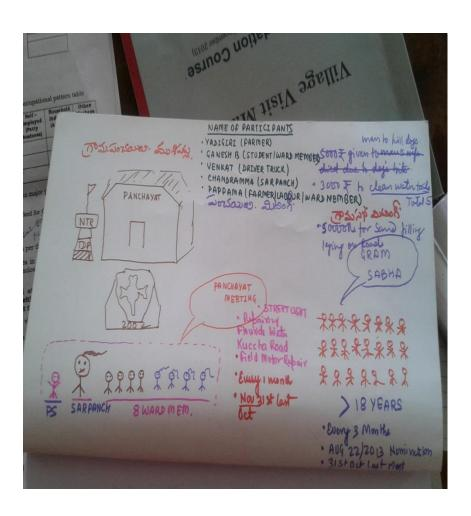


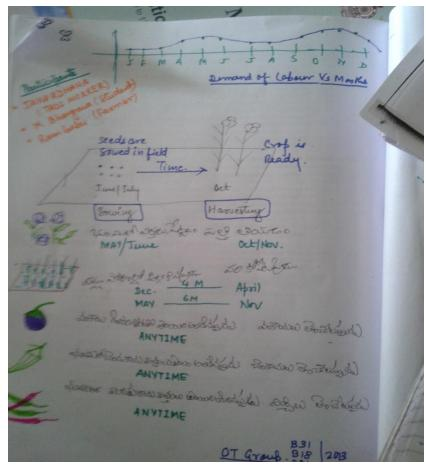




Visual communication

..... Breaking language barrier





Mapping

Social map

Resource map





TIME-LINE

1713	SETTLEMENTS IN MUSHIPATLA STARTS
1935	INSTITUTION OF SARPANCH COMES INTO EXISTENCE
1958	EARTHQUAKE OF SMALL INTENSITY AND SHORT DURATION
1973	POST OFFICE CAME INTO THE VILLAGE GRAM PANCHAYAT CAME INTO EXISTENCE VILLAGE SCHOOL OPENED
1993	GRAM PANCHAYAT BUILDING WAS BUILT ELECTRIFICATION OF VILLAGE
1998	ANGANWADI OPENED
2003	FIRST PUCCA HOUSE BUILT IN THE VILLAGE SCHEDULED CASTE VILLAGERS ALLOWED TO ENTER THE MAIN VILLAGE TEMPLE
2004	MASS FOOD POISONING DURING MAHASHIVRATRI
2007	COTTON CULTIVATION INTRODUCED
2008	BUS TRANSPORT INTRODUCED INTO THE VILLAGE
2010	WATER TREATMENT PLANT INTRODUCED
2012	STREET LIGHTING STARTS
2013 (3 months ago)	PUCCA ROAD/METALLED ROAD BUILT

DEFLOURIDATION PLANT INSIDE PANCHAYAT BHAWAN





Deflouridation water plant

INSIDE PANCHAYAT
BHAWAN, FUNCTIONAL FROM 2010



CLEAN DRINKING WATER 20 LITRES @ ₹ 3




Village Economy

TODI WORKER OFF TO WORK



DEPICTION OF TODI WORKERS IMPLYING CENTRALITY IN CULTURE



Agriculture





Animal Husbandry



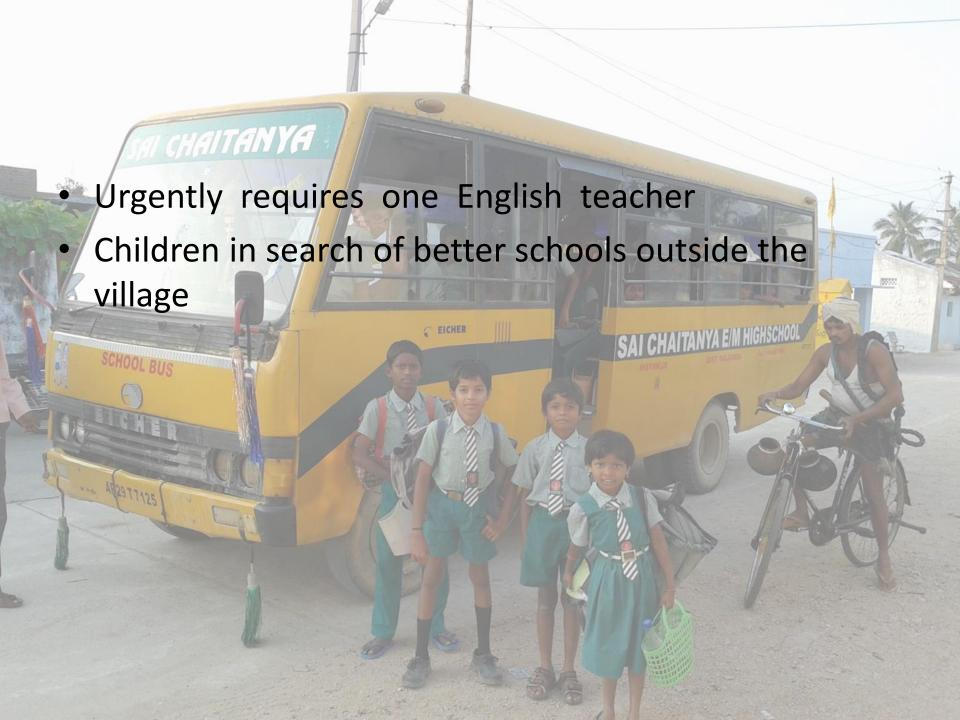




Education

- ✓ Only Telugu medium
- ✓ Only one male teacher, 1 post lies vacant........





Government Schemes

...intervening



PDS and AADHAR

MGNREGA



Spreading the word.....

making them aware





PDS: AAA to Food







Social life

Religious practices







